

# BYLAW COMPLIANCE STANDARD OPERATING PROCEDURE (SOP)

**How to Pay for a Sign Permit** 

February 21, 2025



### **PERMIT PAYMENT**

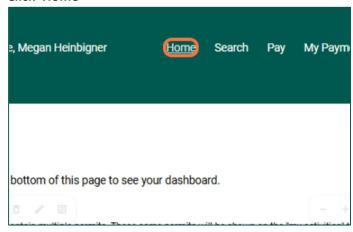
#### **Overview**

The Permit Payment process will include:

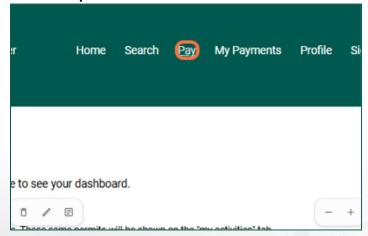
Issuing payment for the development permit

## **Procedure (Steps 1-8)**

- Step 1: Sign in to the Public Portal in their City of Saskatoon account
  - Click 'Home'



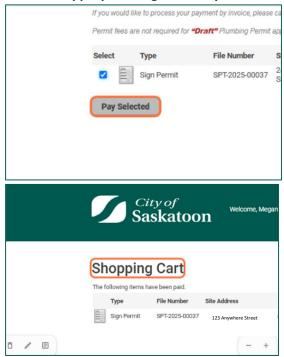
• Step 2: Click on 'Pay' tab



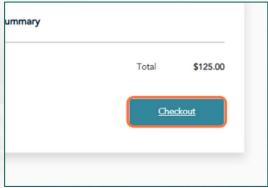
Step 3: A list of any outstanding fees will show up

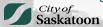


• Step 4: Select the appropriate Sign Permit you would like to pay for



• Step 5: Pay and checkout

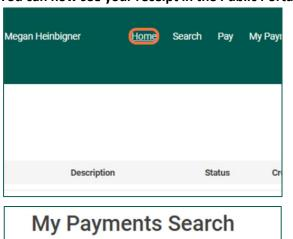


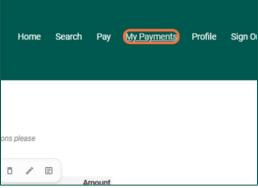


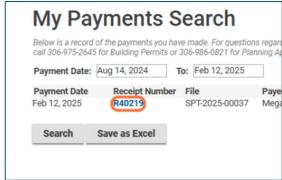
• Step 6: Your balance should reflect the permit paid. If you have other permits not paid for, you would still have a balance.



• Step 7: You can now see your receipt in the Public Portal under the 'My Payments' tab.







#### • Step 8: Example Receipt

